


#### **PRESERVATION CENTRE**

#### **Before and After Treatment Photographs**

1. Relation du voyage de Mr. Evert Isbrand, envoyé de sa Majesté Czarienne à l'Empereur de..., Adam Brand, 1699 HKUL Special Collections, U 915 B817 r




Before treatment: spine and front cover



After treatment: spine and front cover



Before treatment: spine with a failing previous repair




After treatment: spine with a new leather repair

2. *Vocabulary of the Canton Dialect*, vol. 1, R. Morrison, 1828 HKUL Special Collections, U495.132 M88 v



#### 3. *Regni chinensis descriptio: ex varijs authoribus,* Nicolas Trigault, 1639 HKUL Special Collections, U 915.106 T8



Before treatment: damaged spine and front cover



After treatment: mended spine and front cover



Before treatment: damaged title page with losses




After treatment: mended title page, replaced endsheet

4. *Masonic Bible*, Oxford, 1845 Owned by a private client



Before treatment: damaged book page with tears and losses



After treatment: mended book page



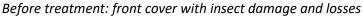


DIATRIA LEGIMA IFFERD LEGIMA ISTERNA I

Books after treatment in drop-spine boxes, custom-made by the Preservation Centre

6. 《帶經堂詩話》 Dai Jing Tang Shi Hua, 王士禎 Wang, Shizhen, 清同治癸酉 Qing Dynasty (1873) HKU FPSL Rare Book Collections, [特山] PL2306 .W34 1873







After treatment: cover lined with toned Kozo tissue




Before treatment: book page with insect damage



After treatment: mended book page

7. 《儀禮集說:十七卷》*Yi Li Ji Shuo : Shi Qi Juan*,敖繼公 Jigong Ao, Yuan Dynasty (1297-1307) HKU FPSL Rare Book Collections, 善 095.22 48



Before treatment: fascicles with mold damage in poor-quality enclosure



After treatment: fascicles repaired and rehoused in a custom-made preservation-quality enclosure


#### 8. 《弟子入壇訓示其貳》 Owned by a private client




Before treatment: front cover with insect damage



After treatment: mended front cover



Before treatment: book page with insect damage



After treatment: mended book page



After treatment: housed in a custom-made preservation-quality clamshell box

### **Overall Interior View of the Preservation Centre**







## Snapshots of conservators and technicians working at the Preservation Centre



Removing pressure sensitive tape with a hot air pencil



Sewing a multi-sections text-block with a sewing frame

Copyright © 2022 Preservation and Conservation, HKUL



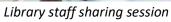
Reinforcing a book page with traditional lining method



Removing a discoloured due pocket

# **Outreach Activities Conducted by the Preservation Centre**








Preservation course for university students



Conservation lab tour









Exhibition support and hands-on workshop